# FrameTec Select 2.0



## Glazing profiles



FrameTec Select 2.0 appeals through the unobtrusive, uniform appearance of the whole system. Frame and glazing profiles have the same, low depth of 36.5 mm and therefore provide a straight-lined design, which conveys a particularly harmonious and lightweight appearance.

The depth adjustability of the glazing profiles enables a harmonious appearance. The glass panes are safely clamped with the aid of high-quality sealing strips — completely without the need of any glass processing.

You can find more information and products for the FrameTec Select 2.0 glass partition wall system in our online shop.

- Quick and cost-saving assembly
- High quality processing
- Dry glazing with plug-in seals













GL AZING	PROFILE.	ONE-PIECE

5000 mm	aluminium-coloured anodised E6/EV1		B0 5220843
5000 mm	stainless steel effect anodised E1/C31		BO 5220844
5000 mm	powder-coated matt black RAL 9005	from 2021	BO 5220845



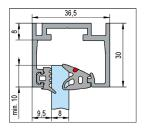
GLAZING PROFILE IWO-PIECE					
5000 mm	aluminium-coloured anodised E6/EV1		B0 5220840		
5000 mm	stainless steel effect anodised E1/C31	2021	B0 5220841		
5000 mm	powder-coated matt black RAL 9005	from 2021	B0 5220842		

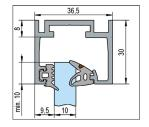
## FrameTec Select 2.0

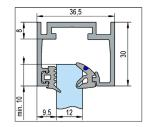


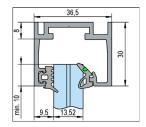
### Glazing profiles

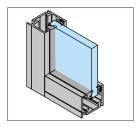
#### Glazing profile one-piece

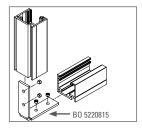






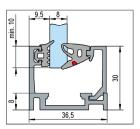


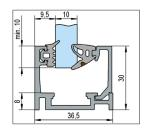


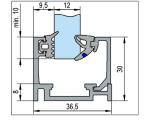


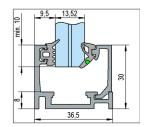
• Glass thickness tempered glass 8 - 12 mm, laminated glass 8.76 - 13.52 mm · Please order corner connectors and sealing strips separately, depending on the glass thickness · Work length 4950 mm

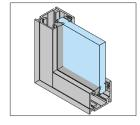
### Glazing profile tow-piece

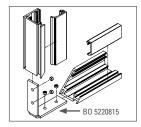


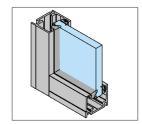


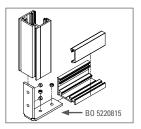












• Glass thickness tempered glass 8 - 12 mm, laminated glass 8.76 - 13.52 mm · Please order corner connectors and sealing strips separately, depending on the glass thickness · Work length 4950 mm

### Matching seals

The basic wedge seal is clamped in the channel provided for this purpose in the frame on the outside and in the glazing profile. The gaskets are available in black or grey. The glass pane is securely clamped with the help of high quality gaskets and this completely without any glass processing.



